## Yamaha Grade Examination System **Electone Performance Grade Grade 7 Course-A**

# SYLLABUS

Valid from 2017

Current until further notice



© Copyright 2013 by YAMAHA MUSIC FOUNDATION All Rights Reserved. International Copyright Secured.

### Preface

Yamaha Music Foundation is an organization established by the authority of Japanese Ministry of Education, Culture, Sports, Science and Technology for the purpose of promoting music education and music popularization. Its unique, systematic teaching method and teacher training programs are highly evaluated not only in Japan but also in other countries.

The Yamaha Grade Examination System has been developed to enable students and teachers to ensure their own progress and thereby obtain self-confidence in their own music studies.

The contents of Electone Performance Grade 10-6 examinations are designed to cover various kinds of elements of musical knowledge and indicate the direction that the students should follow.

The result of the examination will help the applicants to acquire the richer ability of music.

The YAMAHA GRADE EXAMINATION SYSTEM consists of thirteen grade levels, Grade 13 to Grade 1. The Examination evaluates the performing ability of the music lovers in general; the performing ability and the musical knowledge and techniques required for the instructors of the fundamentals stage; and also the performing competence of the professional musicians.

Both Piano and Electone Performance Grades are held from Grade 13 to Grade 3. Grade 13 to Grade 6 are for the musical lovers and the students of music schools; Grade 5 to Grade 3 are the professional grades for those who intend to be the instructors. Fundamentals Grades are also in the higher stage for instructor qualification which requires comprehensive musical knowledge and performance. Those who intend to be instructors of Yamaha Music Education System must obtain Grade 5 or higher in either Piano or Electone Performance Grade and the Fundamentals Grade as well.

### Difference between the Course-A and Course-B

There are two types of the Electone Performance Grades 10-6: Course-A and Course-B. Applicants choose and apply for one of them, and take the exam.

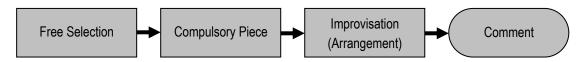
Course-A is performance-oriented and the subjects are Free Selection, Compulsory piece and Improvisation (arrangement).

Course-B is comprehensive and the subjects are Free Selection, Sight Playing, Accompaniment / Improvisation and Hearing.

Even though there is a difference between Course-A and B as above, the musical requirements of both courses are very high and it would be a great encouragement to applicants.

# Yamaha Grade Examination System Electone Performance Grade 7 Course-A

### **EXAMINATION PROCEDURE**



### I. FREE SELECTION

Candidates prepare three pieces, and will be asked to play two chosen by the examiners from the pieces prepared.

### Note:

- Pieces for Free Selection should be prepared from pieces that are in Yamaha publications and the grade level is indicated, or pieces that are the same level as Grade 7.

Pieces that are in Yamaha Music Education System's textbooks and meet the level of each grade can be included.

- Pieces above are recommendable to be prepared, but the following pieces, for example, can be prepared instead;

Pieces in different levels of the grade, e.g. a) Grade 6 level piece for Grade 7 exam

b) Grade 8 level piece for Grade 7 exam

- One candidate's own composition/arrangement can be included.
- No pieces with a support performance data can be prepared. Use of MDR for playing back a recorded performance and use of XG support are not acceptable.
- Selection of the pieces should be made from as large an area as possible, e.g. eras, composers, styles etc.
- Candidates are recommended to bring scores of the pieces prepared. Examiners may use when giving comments.
- Performing from memory is optional but advisable.
- Setting of FEET (octave setting of the voice), assignment of U.K. and L.K. etc. can be changed, but in a musical manner.

### **II. COMPULSORY PIECE**

Candidates prepare one compulsory piece from the pieces for Grade 7.

### Note:


- Compulsory pieces for Grade 7are in this syllabus, pp.4-14.
- Candidates should use their discretion in considering how they express the piece, and in setting an appropriate registration that is based on their musical expression.


Grade 7 Course-A Compulsory Piece

This compulsory piece is valid until further notice.

### The Hill where the Tower is seen


Yoko Kawashima











Unauthorized reproduction is strictly prohibited.

Grade 7 Course-A Compulsory Piece

This compulsory piece is valid until further notice.

### If I could Fly Sky-high


Takaaki Iwasaki








空高く飛べたら © Copyright 2008 by YAMAHA MUSIC FOUNDATION All Rights Reserved. International Copyright Secured.


Registration in the score is example. You may set registration freely.























Unauthorized reproduction is strictly prohibited.

#### Grade 7 Course-A **Compulsory Piece**


This compulsory piece is valid until further notice.


### **Dreamy Snow**





You may set registration freely.

Midori Ohkubo


















Unauthorized reproduction is strictly prohibited.

Grade 7 Course-A Compulsory Piece

This compulsory piece is valid until further notice.

### **Green Leaves Minuet**

Masami Kimura








青葉のメヌエット © Copyright 2002 by YAMAHA MUSIC FOUNDATION All Rights Reserved. International Copyright Secured.

Registration in the score is example. You may set registration freely.

















Unauthorized reproduction is strictly prohibited.

### **III. IMPROVISATION**


Candidates play a given melody of 16 bars in length with a suitable accompaniment. The melody will be given from the melodies No.1-6 in this syllabus.

#### Range of keys, times and chords

- Keys: C, G, F majors
- Times: 4/4, 3/4

Chords: Major triads, minor triads, dominant seventh and secondary dominant sevenths in each key

### Example




### Procedure

- 1. The examiners give candidates one melody from the melodies No.1-6 in this syllabus.
- 2. Candidates check the melody, and set the registration.
- 3. Candidates arrange and play the melody as a two-chorus music.


### Note:

- Chord names will be given on the score.
- The second chorus should be developed from the first chorus by, for example, note pattern change, fake, double note, tone color change etc.
- Candidate should use their discretion regarding the overall structure of their improvisation. It should have elements of at least a small piece, e.g. climax, ending etc.
- The purpose of this subject is to improvise music. Thus, in the exam, candidates play with a score that is the same as the score in this syllabus. They are not allowed to play with their own scores.

[Performance example]


















17





































Yamaha Electone Performance Grade 7 Course-A Syllabus (2017-)2016.12















