### Yamaha Grade Examination System

## Electone Performance Grade Grade 10 Course-A

# **SYLLABUS**

Valid from 2017

Current until further notice



#### **Preface**

Yamaha Music Foundation is an organization established by the authority of Japanese Ministry of Education, Culture, Sports, Science and Technology for the purpose of promoting music education and music popularization. Its unique, systematic teaching method and teacher training programs are highly evaluated not only in Japan but also in other countries.

The Yamaha Grade Examination System has been developed to enable students and teachers to ensure their own progress and thereby obtain self-confidence in their own music studies.

The contents of Electone Performance Grade 10-6 examinations are designed to cover various kinds of elements of musical knowledge and indicate the direction that the students should follow.

The result of the examination will help the applicants to acquire the richer ability of music.

The YAMAHA GRADE EXAMINATION SYSTEM consists of thirteen grade levels, Grade 13 to Grade 1. The Examination evaluates the performing ability of the music lovers in general; the performing ability and the musical knowledge and techniques required for the instructors of the fundamentals stage; and also the performing competence of the professional musicians.

Both Piano and Electone Performance Grades are held from Grade 13 to Grade 3. Grade 13 to Grade 6 are for the musical lovers and the students of music schools; Grade 5 to Grade 3 are the professional grades for those who intend to be the instructors. Fundamentals Grades are also in the higher stage for instructor qualification which requires comprehensive musical knowledge and performance. Those who intend to be instructors of Yamaha Music Education System must obtain Grade 5 or higher in either Piano or Electone Performance Grade and the Fundamentals Grade as well.

#### Difference between the Course-A and Course-B

There are two types of the Electone Performance Grades 10-6: Course-A and Course-B. Applicants choose and apply for one of them, and take the exam.

Course-A is performance-oriented and the subjects are Free Selection, Compulsory piece and Improvisation (arrangement).

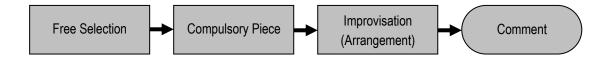
Course-B is comprehensive and the subjects are Free Selection, Sight Playing, Accompaniment / Improvisation and Hearing.

Even though there is a difference between Course-A and B as above, the musical requirements of both courses are very high and it would be a great encouragement to applicants.

#### Yamaha Grade Examination System

### Electone Performance Grade 10 Course-A

#### **EXAMINATION PROCEDURE**



#### I. FREE SELECTION

Candidates prepare three pieces, and will be asked to play two chosen by the examiners from the pieces prepared.

#### Note:

- Pieces for Free Selection should be prepared from pieces that are in Yamaha publications and the grade level is indicated, or pieces that are the same level as Grade 10.
  - Pieces that are in Yamaha Music Education System's textbooks and meet the level of each grade can be included.
- Pieces above are recommendable to be prepared, but the following pieces, for example, can be prepared instead;

Pieces in different levels of the grade, e.g. Grade 9 level piece for Grade 10 exam

- One candidate's own composition/arrangement can be included.
- No pieces with a support performance data can be prepared. Use of MDR for playing back a recorded performance and use of XG support are not acceptable.
- Selection of the pieces should be made from as large an area as possible, e.g. eras, composers, styles etc.
- Candidates are recommended to bring scores of the pieces prepared. Examiners may use when giving comments
- Performing from memory is optional but advisable.
- Setting of FEET (octave setting of the voice), assignment of U.K. and L.K. etc. can be changed, but in a musical manner.

#### **II. COMPULSORY PIECE**

Candidates prepare one compulsory piece from the pieces for Grade 10.

#### Note:


- Compulsory pieces for Grade 10 are in this syllabus, pp.4-11.
- Candidates should use their discretion in considering how they express the piece, and in setting an appropriate registration that is based on their musical expression.


### **Grade 10 Course-A Compulsory Piece**

This compulsory piece is valid until further notice.

### March of the Wizards


#### Yamaha






魔法使いの行進 © Copyright 2008 by YAMAHA MUSIC FOUNDATION All Rights Reserved. International Copyright Secured. Registration in the score is example. You may set registration freely.

Note It is acceptable to omit the pedal part if student's foot doesn't reach to the pedal.






Unauthorized reproduction is strictly prohibited.

### **Grade 10 Course-A Compulsory Piece**

This compulsory piece is valid until further notice.

### **Tender Wind**

Hisatsune Okada






やさしい風 © Copyright 2002 by YAMAHA MUSIC FOUNDATION All Rights Reserved. International Copyright Secured.

Registration in the score is example. You may set registration freely.

Note It is acceptable to omit the pedal part if student's foot doesn't reach to the pedal.






Unauthorized reproduction is strictly prohibited.


#### **Grade 10 Course-A Compulsory Piece**

This compulsory piece is valid until further notice.


You may set registration freely.


### A Happy Day





It is acceptable to omit the pedal part if student's foot doesn't reach to the pedal. Note






Unauthorized reproduction is strictly prohibited.

### **Grade 10 Course-A Compulsory Piece**

This compulsory piece is valid until further notice.

### A Present from the Sea

Tohru Aki







海の贈り物 © Copyright 2002 by YAMAHA MUSIC FOUNDATION All Rights Reserved. International Copyright Secured.

Registration in the score is example. You may set registration freely.

Note

It is acceptable to omit the pedal part if student's foot doesn't reach to the pedal.





Unauthorized reproduction is strictly prohibited.

\_

### **III. IMPROVISATION (Arrangement)**


Candidates play a given melody of eight bars in length with appropriate chords.

The melody will be given from the melodies No.1-3 in this syllabus.

#### Range of keys, times and chords

Keys: C major Times: 4/4 Chords: C, G7

#### **Example**




#### **Procedure**

- 1. The examiners give candidates one melody from the melodies No.1-3 in this syllabus.
- 2. Candidates check the melody, and set the registration.
- 3. Candidates play the melody with appropriate chords.

#### Note:

- Chord names will be given on the score.
- The purpose of this subject is to improvise music. Thus candidates play with a score that is the same as the score included in this syllabus. They are not allowed to play with their own scores.

#### [Performance example]






### **Grade 10 Course-A** Improvisation (Arrangement)




#### No.1





#### No.2





### No.3

